Environmental Statement Boundary



Existing vegetation Root protection areas



Existing boundary planting





Overhead line landscape buffer

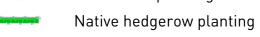


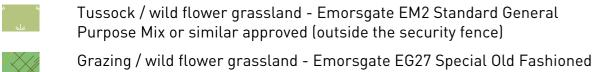
Public rights of way (definitive map)

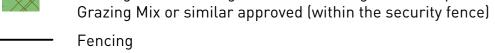


PROPOSED

Native tree planting







Indicative Heritage Interpretation Board

Proposed stile

Indicative plant list

•		
NATIVE TREES		
PLANT SPECIES	SIZE	%
Alnus glutinosa (Alder)	14-16cm girth, 400-450 cm ht, RB, 3x, large feathered, 7 breaks	15
Betula pendula (Silver Birch)	14-16cm girth, 400-450 cm ht, RB, 3x, large feathered, 7 breaks	15
Betula pubescens (Downy Birch)	14-16cm girth, 400-450 cm ht, RB, 3x, large feathered, 7 breaks	15
Carpinus betulus (Hornbeam)	12-14cm girth, 350-425 cm ht, RB, 3x, large feathered, 7 breaks	10
Quercus robur (English Oak)	14-16cm girth, 400-450 cm ht, RB, 3x, large feathered, 7 breaks	25
Sorbus aucuparia (Rowan)	12-14cm girth, 350-425 cm ht, RB, 3x, heavy standard, cs 175-200cm, 5 breaks	10
Salix fragilis (Crack Willow)	12-14cm girth, 350-425 cm ht, RB, 3x, heavy standard, cs 175-200cm, 5 breaks	10

IATIVE MIXED HEDGEROW (Planted at 5/lin m double staggered row)					
PLANT SPECIES	SIZE				
Acer campestre (Field Maple)	40-60cm ht, B, 1+1, transplant				

PLANT SPECIES	SIZE	%
Acer campestre (Field Maple)	40-60cm ht, B, 1+1, transplant	10
Corylus avellana (Hazel)	40-60cm ht, B, 1+1, branched, 2 breaks	20
Crataegus monogyna (Hawthorn)	40-60cm ht, B, 1+1, transplant	30
llex aquifolium (Holly)	40-60cm ht, 2Lt, leader with laterals	5
Malus sylvestris (Crab Apple)	40-60cm ht, B, 1+1, transplant	2.5
Prunus spinosa (Blackthorn)	40-60cm ht, B, 1+1, branched, 2 breaks	10
Rosa canina (Dog Rose)	40-60cm ht, 2Lt, branched, 3 breaks	2.5
Salix caprea (Goat Willow)	40-60cm ht, 2Lt, cutting, branched, 3 breaks	15
Viburnum opulus (Guelder Rose)	40-60cm ht, B, 1+1, branched, 2 breaks	5



	F	05/04/24	KCH	Amends to plant
	_			schedule
	E	25/03/24	KCH	Minor amends
	D	21/03/24	KCH	Minor amends
	С	14/03/24	KCH	New layout and
				amends
	В	13/02/24	KCH	Minor amends
	Α	01/02/24	KCH	New layout
	-	10/03/23	VR	Original drawing
I	Rev	Date	Ву	Note

Figure 6.6

Landscape Masterplan Nuneham Solar Farm

Client: RES DRWG No: P21-2947_EN_100 REV: E

Drawn by : VR Approved by: DG Date: 10/03/2023 **PEGASUS** GROUP Scale: 1:2,500 @ A1