



Root protection areas

Existing boundary planting

Existing vegetation



Overhead line landscape buffer



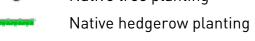
Public rights of way (definitive map)

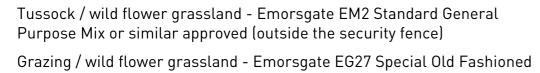


Permissive footpath

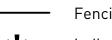


Native tree planting





Grazing Mix or similar approved (within the security fence)



Indicative Heritage Interpretation Board

Proposed stile

Indicative plant list

SIZE	%
14-16cm girth, 400-450 cm ht, RB, 3x, large feathered, 7 breaks	15
14-16cm girth, 400-450 cm ht, RB, 3x, large feathered, 7 breaks	15
14-16cm girth, 400-450 cm ht, RB, 3x, large feathered, 7 breaks	15
12-14cm girth, 350-425 cm ht, RB, 3x, large feathered, 7 breaks	10
14-16cm girth, 400-450 cm ht, RB, 3x, large feathered, 7 breaks	25
12-14cm girth, 350-425 cm ht, RB, 3x, heavy standard, cs 175-200cm, 5 breaks	10
12-14cm girth, 350-425 cm ht, RB, 3x, heavy standard, cs 175-200cm, 5 breaks	10
	14-16cm girth, 400-450 cm ht, RB, 3x, large feathered, 7 breaks 14-16cm girth, 400-450 cm ht, RB, 3x, large feathered, 7 breaks 14-16cm girth, 400-450 cm ht, RB, 3x, large feathered, 7 breaks 12-14cm girth, 350-425 cm ht, RB, 3x, large feathered, 7 breaks 14-16cm girth, 400-450 cm ht, RB, 3x, large feathered, 7 breaks 12-14cm girth, 350-425 cm ht, RB, 3x, heavy standard, cs 175-200cm, 5 breaks

NATIVE MIXED HEDGEROW ((Planted at 5/lin m double staggered row)

NATIVE MIXED HEDGEROW (Planted at 5/lin m double staggered row)					
PLANT SPECIES	SIZE	%			
Acer campestre (Field Maple)	40-60cm ht, B, 1+1, transplant	10			
Corylus avellana (Hazel)	40-60cm ht, B, 1+1, branched, 2 breaks	20			
Crataegus monogyna (Hawthorn)	40-60cm ht, B, 1+1, transplant	30			
llex aquifolium (Holly)	40-60cm ht, 2Lt, leader with laterals	5			
Malus sylvestris (Crab Apple)	40-60cm ht, B, 1+1, transplant	2.5			
Prunus spinosa (Blackthorn)	40-60cm ht, B, 1+1, branched, 2 breaks	10			
Rosa canina (Dog Rose)	40-60cm ht, 2Lt, branched, 3 breaks	2.5			
Salix caprea (Goat Willow)	40-60cm ht, 2Lt, cutting, branched, 3 breaks	15			
Viburnum opulus (Guelder Rose)	40-60cm ht, B, 1+1, branched, 2 breaks	5			



G	21/10/24	VR	Minor amends to planting	
F	05/04/24	KCH	Amends to plant schedule	
Е	25/03/24	КСН	Minor amends	
D	21/03/24	КСН	Minor amends	
С	14/03/24	ксн	New layout and amends	
В	13/02/24	КСН	Minor amends	
Α	01/02/24	KCH	New layout	
-	10/03/23	VR	Original drawing	
Rev	Date	Ву	Note	
	ı		ı	

Landscape Masterplan

Nuneham Solar Farm

Client:	RES		
DRWG	No: P21-2947_E	N_100	REV: 0
Drawn	by : VR A	pproved b	y: DG
Date: 10	0/03/2023		•
Scale:	1:2,500 @ A1	PEGAS GROUF	